# 212

Non-return axial guided valve 02 System

## **Technical Data Sheet**







#### **Description**

A non-return valve is compatible with many types of fluids and can be adapted to a wide range of installations. However, each of these installations comes with their own particular constraints: mechanical, hydraulic, physical or chemical. The 02 system offers the best compromise between hydraulic performance, ruggedness, sealing-tightness and cost effectiveness with any kind of liquids (subject to a validation of our recommendation service).

Our valves meet the requirements of the Pressure Equipment Directive 2014/68/UE. This range extends from 65 to 200 mm. By its technology, it operates in any position. It's compact and it doesn't generate hammering.



## **212**Non-return axial guided valve - 02 System

DN		PFA	PS in bar				Cat.	Ref.	Weight
,,	mm	in bar	L1	L2	G1	G2	Out.	nei.	Kg
2 1/2	65	16	16	16	15	16	I	149B2454	2,7
3	80	16	16	16	12	16	1	149B2455	5,3
4	100	16	16	16	10	16	I	149B2456	8,7
5	125	16	16	16	0,5	16	I	149B2257	14
6	150	16	13	16	0,5	16	I	149B2258	21,2
8	200	16	10	16	0,5	16	I	149B2259	41,8

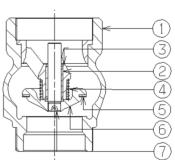
#### Important notice:

The indicated pressure for the different categories of fluids (L1/L2/G1/G2) is under no condition a guarantee of use. Therefore, it is essential to validate the use of products under given operating conditions. The operating instructions are available on our web site www.socla.com or by requesting from our sales department.

Technical features					
Operating temperature	-10 °C to 100 °C				
Permissible operating pressure (PFA) in water	See table above				
Maximum permissible pressure (PS) other mediums	See table above				
Connection	Male / female, G cylindrical gas thread (BSP)				
Mediums	Clear liquids				

#### Nomenclature and materials

N°	Description		Materials	EURO	ANSI	
1	Body		Cast iron / Epoxy	EN 1561 EN-GJL-250	ASTM A 48 35 B	
2	Ring		Bronze	EN 1982 CuSn5Zn5Pb2-C GS		
3	3 Guide	Dn 2"1/2	Bronze	EN 1982 CuSn5Zn5Pb2-C GS		
3	Guide	Others DN	Cast iron / Epoxy	EN 1561 EN-GJL-250	ASTM A 48 35 B	
4	Spring		Stainless steel	EN 10270-3 X10CrNi18-8	AISI 302	
5	Seal		EPDM			
6	6 Closing system	DN 4" to 8"	Cast iron / Epoxy	EN 1561 EN-GJL-250	ASTM A 48 35 B	
O		Others DN : one-piece	Bronze	EN 1982 CuSn5Zn5Pb2-C GS		
7	Stem	DN 4" to 8"	Bronze	EN 1982 CuSn5Zn5Pb2-C GS		
8	Rush	DN 2"1/2-4"	Stainless steel	EN 10270-3 X10CrNi18-8	AISI 302	





### **Approvals**

ACS (€ PED 2014/68/UE



#### International construction Standards:

Directive 2014/68/UE
Overall dimensions adapted to submersible pumps
Thread connection NF EN ISO 228-1

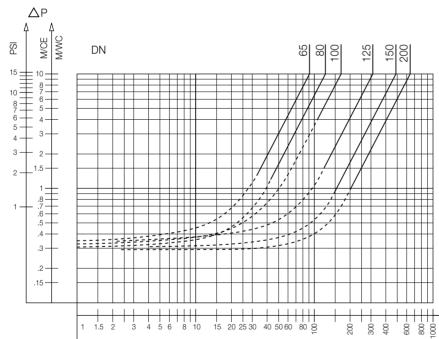
### **Application**

Submersible pumps, water distribution.

### **Operation**

#### Direction for use:

• Solid line : Valve completely open • Dotted line : opening stage of valve



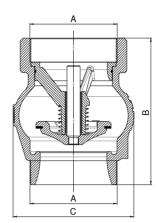
DN Opening pressure in mm CE				sure	Kv	ζ	
,,	mm	<b>^</b>	<b>\</b>	<b>←</b>	Without spring	m³/H	
2 1/2	65	440	220	330	110	91	3,44
3	80	450	190	320	130	124,65	4,21
4	100	150	190	320	130	168	5,66
5	125	500	240	370	130	312	4
6	150	510	210	360	150	487	3,40
8	200	550	210	380	170	642	6,20

DEBIT M3/H

212 - Headloss chart

### **Sizing**

	Ą	В	С	
,,	" mm		mm	
2 1/2	65	139	97	
3	80	165	125	
4	100	195	150	
5	125	230	188	
6	150	275	223	
8	200	333	266	



212

The descriptions and photographs contained in this product specification sheet are supplied by way of information only and are not binding.

Socla reserves the right to carry out any technical and design improvements to its products without prior notice. Warranty: All sales and contracts for sale are expressly conditioned on the buyer's assent to Socla terms and conditions found on its website at www.socla.com. Socla hereby objects to any term, different from or additional to Socla terms, contained in any buyer communication in any form, unless agreed to in a writing signed by an officer of Socla.



Socia sas